**Engenco** 

# Engenco Limited Investor Presentation



Presented by:
Vince De Santis (Chairman)
Kevin Pallas (Managing Director & CEO)

# Company Highlights

\$8.269.000


Total profit for the period

Operating income growth

\$6,400,000

Net operating cash flow

**2.76** Basic earnings per share













# **Company Highlights**

- Significant increase in profit
- Operating income growth
- Decreased financial liabilities
- Sustained net operating cash flow
- Dividend declared

	2017 \$'000	2016 \$'000
Revenue from continuing operations	129,319	132,764
EBITDA from continuing operations	12,785	6,722
EBIT from continuing operations	9,137	2,636
Profit / (loss) after tax from continuing operations	8,478	2,497
Profit / (loss) from discontinued operations	(209)	1,643
Net operating cash flow	6,400	11,054
Net assets	57,011	49,094
Net cash / (debt)	4,697	(5,368)
	18	- YOU










# **Consolidated Profit or Loss**

# Movements



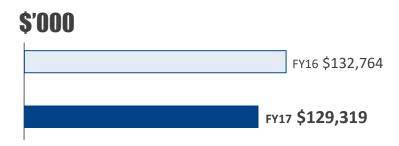



### **Total Profit**



### **EPS**


















# Consolidated Statement of Financial Position

Movements

### **Total Assets**

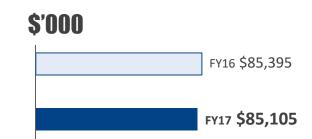


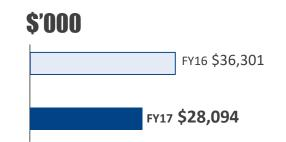


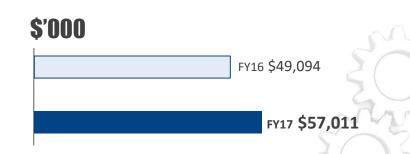


### **Net Assets**













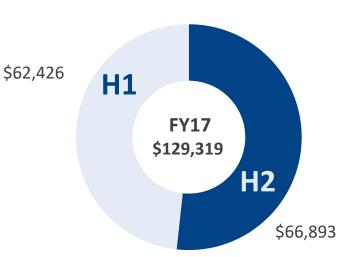




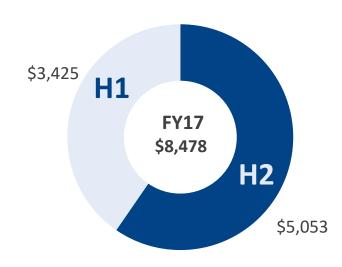


# Year in Review

### Revenue\* \$'000

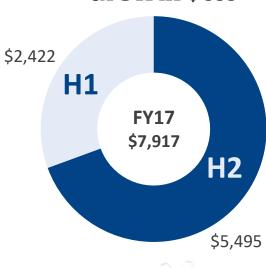


### **Total Profit\*** \$'000



\*(from continuing operations)

### **Net Assets** Growth \$'000



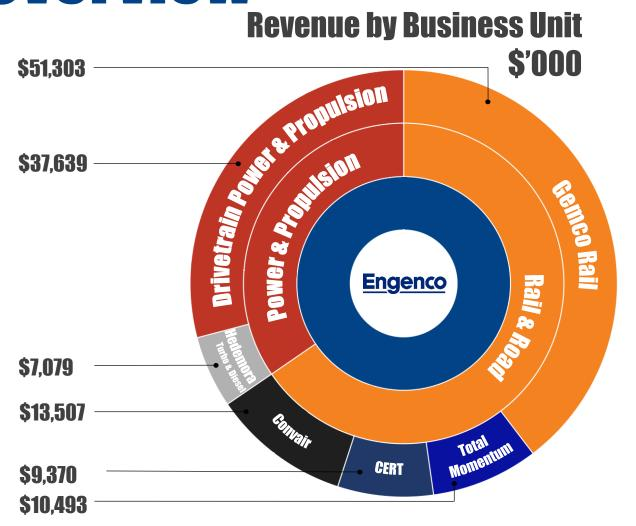


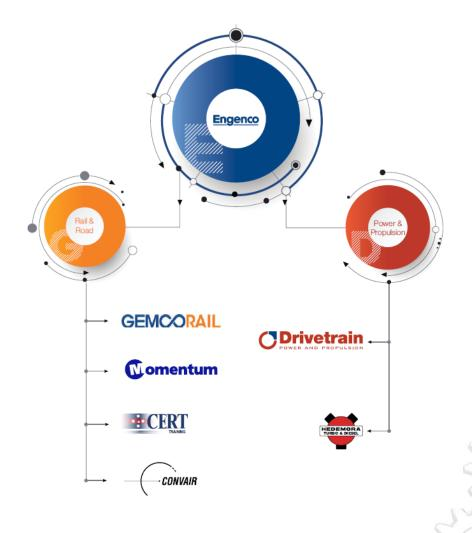






# Business Unit Overview















# Power and Propulsion

#### Overview

### Drivetrain Power & Propulsion

#### Achievements Outlook



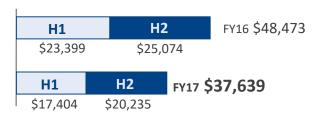
- Mobile powertrain service, genuine component and spare parts distribution
- Power and compression products and services
- Through-life support solutions
- Technical products and provision of specialised engineering services
- Equipment life extension

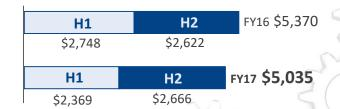
- Captured improved demand in the mining sector
- Maintained good volumes in the defence sector
- Enhanced distribution agreements with key suppliers
- Power & Compression stream remained subdued with energy sector capital equipment demand significantly lower

- Further market expansion prospects, particularly in the mining sector
- · Facilities expansion and rationalisation
- New product and service offerings to come on stream
- Energy sector demand returning

'... Component and parts sales into the defence industry were also buoyant, whilst our proven reputation helped us penetrate into new areas of the market.'

#### Revenue \$'000















# Power and Propulsion

FY17

#### Overview

Hedemora Turbo & Diesel

### Achievements > Outlook




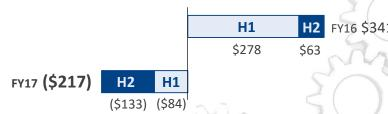
- Design, manufacture, distribution and support of the HS Turbocharger product range
- Hedemora Diesel Engines aftermarket services, reconditioning and engineering support
- Development of high performance HS7800 Turbocharger
- Early development of HS Turbocharger markets
- Penetration into large marine engine turbocharger market
- Ongoing support of Hedemora Diesel Engines population
- Lower product sales in Diesel; HS
   Turbocharger still early in the product life-cycle.

- New generation, high performance large engine turbocharger developed and in early stage of marketing life-cycle
- Continued extension-of-life support for Hedemora Diesel Engines
- Expanding global distribution partner network

'...we completed the development of our new high performance turbocharger and the first units are expected to undergo customer trials shortly.'

















### Gemco Rail

### Overview

### Achievements

### Outlook




- Rail fleet maintenance management
- Locomotive and wagon through life support, modernisation and refurbishment services
- Rail wheelset, bearing and bogie services
- Engineering, design and manufacturing services

- Strong revenue growth in the stateof-the-art Forrestfield wheel and bearing refurbishment facility
- Higher utilisation of capacity including the Dynon facility
- Increased utilisation of the PQGY wagon fleet
- Establishment of alliances with major rail equipment manufacturers

- Anticipated growth in rail freight sector
- Enhanced efficiencies and operating leverage
- Development of rail products business
- Further significant growth opportunities with key customers through Gemco Rail's strategic locations and flexible service offerings

'... Gemco is placed favourably in the market, especially with the larger rail operators who are increasingly seeking maintenance outsourcing opportunities.'

#### Revenue \$'000















# FY17

#### Overview

Total Momentum

### Outlook



- Flexible workforce supplementation
- Highly skilled rail operations personnel
- Track protection services
- Rail infrastructure maintenance services
- Revenue growth from the valueadded provision of rail operations workforce services to national freight rail operators seeking outsourced solutions

Achievements

- Group integration and reduction in operational costs delivering improved profitability for the business
- Further penetration into major customer base for the provision of rail operations workforce services
- National freight rail operators continue to seek flexible staffing arrangements
- Rail infrastructure projects expansion in all states

'...profitability growth was healthy as Momentum realised the benefits of a largely fixed overhead cost structure.'

#### Revenue \$'000



















#### Overview

### Achievements

### Outlook




- Registered Training Organisation (RTO)
- Nationally recognised training services in the VET sector
- Development and implementation of training programs
- Significant investment in compliance and courseware development during the period
- Solid revenue performance in Eastern States whilst WA subdued after reduction in government funding
- Expansion of the national branch footprint and increased scope of services provided

- Potential for growth as the National Regulator increases focus on compliance
- Anticipated increase in governmentfunded training programmes
- Expanded scope of training services expected to deliver higher earnings

'...our student reach is increasing through the establishment of appropriate training facilities in strategic locations.'

#### Revenue \$'000















### Overview

### Achievements

### Outlook

Convair



- Manufacture of dry bulk goods tankers for road transportation
- Distribution of imported aluminium dry bulk tankers
- Maintenance, repair and overhaul, parts sales and servicing capability
- Cost saving initiatives including a new tanker design resulting in improved production efficiency and an enhanced product offering
- Growth in quality and volume of orders towards the end of the reporting period
- Steady growth in the fleet servicing and maintenance & repairs business

- Further development of the Convair high-quality product and associated technologies
- Potential for revenue growth from a general resurgence in the construction industry
- Manufacturing system upgrade
- Healthy order book

"...our investment into a new design Convair tanker was met with enthusiasm by the market.'

#### Revenue \$'000

FY16 \$13,221	H2	H1
1110 713,221	\$5,847	\$7,374
_	ψ3,5 1,	77,574
FY17 <b>\$13,507</b>	H2	H1
	\$6,523	\$6,984

	FY16 \$694	H2	H1	
2		\$138	\$556	
FY17 <b>\$1,160</b>	H2		H1	
	\$645		\$515	



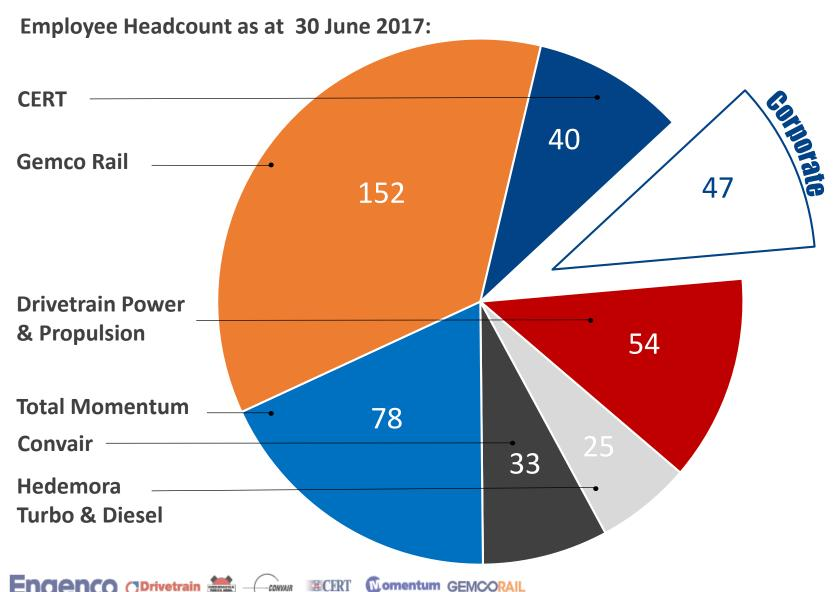








# **Employee Structure**



'... key centralised resources have provided a variety of advantages to the company including important favourable balance sheet impacts through a focus on working capital management.'

#### **Corporate Functions:**

- Board of Directors
- Governance
- Procurement
- Finance
- Legal
- Information Technology
- Human Resources
- Marketing



## **Group Strategy**

Grow

**Expand** 

**Develop** 

Sustain











# Dividend

Ex Date:

6 September 2017

Record Date:

7 September 2017

Payment Date:

28 September 2017

Franking:

100%





'...With the much improved financial performance and stability, we are very pleased to declare the Company's first dividend in almost a decade.

The relatively modest final dividend of \$0.005 per share (fully franked), represents another important milestone in Engenco's progression.'

### **Dividend:**







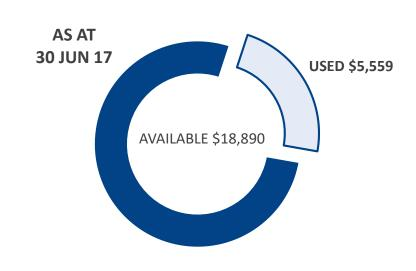




# Cash Use & Funding

**Total Funding Facilities** 





#### **Subsequent Events:**

The Group extended its funding facility with Elph, now expiring on 30 April 2019

Decrease of Elph Funding Facility Cap from \$15m to \$10m deemed more appropriate for needs

The Group also extended its \$2m multi-option facility with the Commonwealth Bank of Australia which now matures on 30 June 2019











Net Cash '\$000


FY16 \$11,517

\$8,960



## **Looking Ahead**

- Maintain stable balance sheet
- Leverage volume growth opportunities using existing platforms
- Continued operational improvement and employee development drive
- Benefit from the current optimistic marketplace and global economy
- Capitalise on significant long-term growth opportunities











# Disclaimer

This Presentation has been prepared by Engenco Limited (ABN 99 120 432 144) (Engenco) for general background information purposes only and is current as at the date of this Presentation. It is information in a summary form and does not purport to be complete. It should be read in conjunction with Engenco's other periodic and continuous disclosure announcements to the ASX available at www.asx.com.au.

This Presentation is not a Prospectus or a Product Disclosure Statement under the Corporations Act and has not been lodged with the Australian Securities and Investments Commission.

This Presentation may contain forward looking statements concerning projected earnings, revenue, growth, outlook or other matters (Projections). Any such Projections are based on assumptions which may differ materially from the actual circumstances which may arise. Engenco undertakes no obligation to update any Projections for events or circumstances that occur subsequent to the date of this Presentation or to keep current any of the information provided. Past performance is no guarantee of future performance. Any estimates or Projections as to events that may occur in the future are based upon the best judgement of Engenco and there is no guarantee that any of these estimates or Projections will be achieved. Actual results will vary from the Projections and such variations may be material. Engenco has no obligation to tell recipients if it becomes aware of any inaccuracy in or omission from the information in this Presentation.

This Presentation is not intended to be an offer, invitation, solicitation or recommendation with respect to Engenco securities and does not purport to cover all relevant information about any potential investment in Engenco. Accordingly potential investors are advised to seek appropriate independent advice, if necessary, to determine the suitability of any potential investment in Engenco. Neither the provision of this Presentation nor any information contained in this Presentation or subsequently communicated to any person in connection with this Presentation is, or should be taken as, constituting the giving of investment advice to any person. This Presentation does not contain legal, tax, accounting, investment or financial product advice and should not be used as the basis for making investment or other financial decisions in relation to Engenco securities. You should conduct your own investigations, enquiries and analysis and place no reliance on this Presentation in evaluating any potential investment in Engenco.

Investors should be aware that certain financial measures included in this presentation are 'non-IFRS financial information' under ASIC Regulatory Guide 230: 'Disclosing non-IFRS financial information', published by ASIC. Non-IFRS financial information may not be comparable to similarly titled measures presented by other entities, and should not be construed as an alternative to other financial measures determined in accordance with Australian Accounting Standards of IFRS. Although Engenco believes these non-IFRS measures provide useful information to investors in measuring the financial performance of the business, investors are cautioned not to place undue reliance on any non-IFRS financial information included in this presentation.

This Presentation has been prepared for publication in Australia and may not be released or distributed in the United States or to US persons. This presentation does not constitute an offer of securities for sale in the United States or to US persons (as defined in Regulation S under the US Securities Act of 1933) absent registration under the US Securities Act or an exemption from registration.

This Presentation, including opinions set out in it, is based on information compiled or prepared by Engenco from sources believed to be reliable, although no attempt has been made to verify such information. No representation or warranty, express or implied, is made as to the accuracy, currency, reliability, legality or completeness of the information in the Presentation. To the maximum extent permitted by law, none of Engenco, its directors, employees, advisors or agents, nor any other person, accepts any liability, including without limitation any liability arising out of fault or negligence, for any loss arising from the use of the information contained in this Presentation. In particular, no representation or warranty, express or implied, is given as to the accuracy, completeness, likelihood of achievement or reasonableness of any forecasts, Projections or prospects referred to in this Presentation. This does not apply to the extent that liability by law cannot be excluded.

All dollar values are in Australian dollars (A\$) unless otherwise stated.









